Light Scattering Method Dust Density Meter

(Relative continuous measuring monitor system)

Model DDM—fC

Technical Introduction

R&D, Manufacture, Sales, Maintenance

Tanaka Electric Laboratory Co., Ltd.

Table of contents

- Corporate profile
- Necessity of dust density meter for CEMS
- Type of dust density meter
- About our model: DDM-fC
- Recent news! JIS B7996
- Installation photos
- Customer list

Corporate profile

Established 17.Dec. in 1963

Capital 25,000,000 JPY

Employee 35



FULL FULL	FUJ William
重要基本作業技能認定証	重要基本作樂技能認定証
# 1 年 2 年 3 日 2 日 3 日 3 日 3 日 3 日 3 日 3 日 3 日 3 日	東京の 日本
1614	1503 FUJ
重要基本作業技能認定証	重要基本作業技能認定証
日 10月 日本 10月 日	一世 ロリン 共民中山 千代美 中島 日本 田士 東西 大 田士 工 大 日本
IIS26 FUJI	1541 ELLI
EUMERELL	ELECTRIC
重要基本作業技能設定証 ・・・・・・・・・・・・・・・・・・・・・・・・・・・・・・・・・・・・	重要基本作業技能設定証 □ □ □ □ □ □ □ □ □ □ □ □ □ □ □ □ □ □ □
電景基本作業技能現立証 ・ 単 は ド スを開す え テ ・ 単 は ド スを開す え チ ・ 単 は 日 ま の スター ソート ま ま の スター ソート ま ま の スター ソート ま に ま に ま ま い ま ま い ま ま ま ま ま ま ま ま ま ま	直接基本作業的認定証

Business Scope:

- 1. Dust density meter R&D, manufacture
- 2. Electronics instruments design & manufacture for industry use
- 3.PCB design, mounting & soldering.










About CEMS (Continuous Emission Monitoring System)

- CEMS is an equipment used to measure emissions discharged from stationary sources.
- CEMS helps in the continuous assessment of pollutants discharged into the atmosphere in the form of exhaust gases from combustion or industrial processes.
- Initially, CEMS was used to monitor oxygen, carbon dioxide, carbon monoxide.
- Currently, CEMS including dust is used to adhere to air emission standards.

CEMS Instruments



HCl Gas analyzer







Dust density meter DDM-fC

NOx, SO₂, CO, CO₂, O₂ Gas analyzer

A lot of dust from chimney!

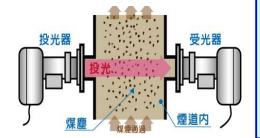




The emitted dust exceeded the applicable limit concentrations, the residents in adjacent plants will complain to the relevant authorities.

Type of dust density meter

① Optical penetration type



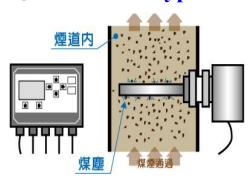
Advantage: Cheap

Disadvantage: The detection

sensitivity is low, and optical axis

shifts.

2 Electrode type

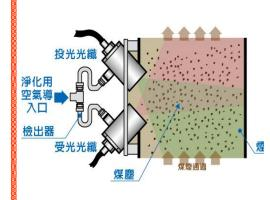


Advantage: Easy installation.

Disadvantage: The moisture influences to the output signal. This type cannot be span-calibration under plant operation.



3 Light scattering type



Advantage: Low concentration can be measured.

The correlation coefficient is high.

Disadvantage: Multiplex scattering appears over about

500mg/Nm3.

Note: The typical dust limits for industries in Malaysia is 50mg/Nm3. Light scattering type is suitable!

About our model DDM-fC (Main body control box and purge air system box)








Purge air system box

Main body control box

- 1) Our DDM-fC is non-sampling method dust density meter.
- 2) It is easy to be installed and maintained.
- 3) There is no optical shifts and influence from moisture,
- 4) It is possible to zero-calibrate the system and adjust the measurement span under different plant operating conditions, such as high pressure (up to 246kPa) or high temperature (typically 380°C, optional up to 820°C).
- 5) Our design concept is easy maintenance for a long time in plants. Selected general purpose parts as consumer matter such as halogen lamp & motor.

Easy installation

Installation on the duct is only one place, the optical axis match is unnecessary. The air piping also. By using existing handrail, it is very easy to install. The construction cost will be half compared to the optical penetration type.



Calibration (It is possible to adjust zero & span under plant operating.)



It is possible to connect to the calibration box by removing optical fiber cables from detector head even if flue gas flows.

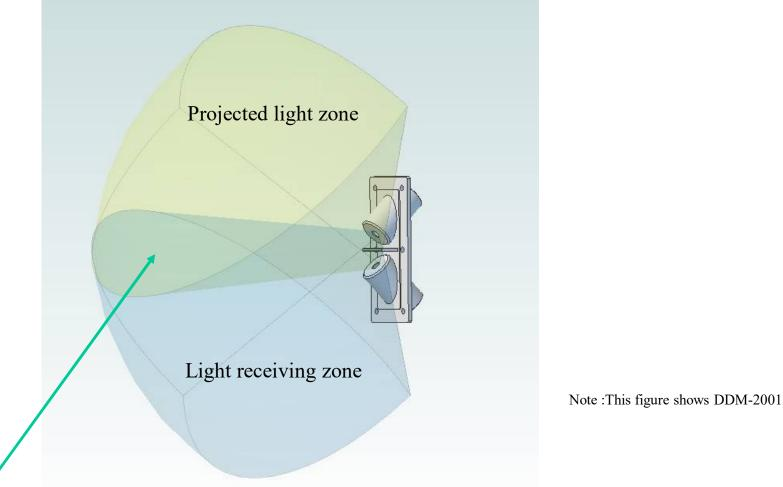




Under high pressure 246kPa, 20%CO gas Calibration by safety. (Blast furnace plant)

Three-dimensional measurement range image of back scattering type dust density meter detector (DDM-fc)

Our DDM-fc uses a halogen lamp with overwhelmingly large amount of light as a light source.

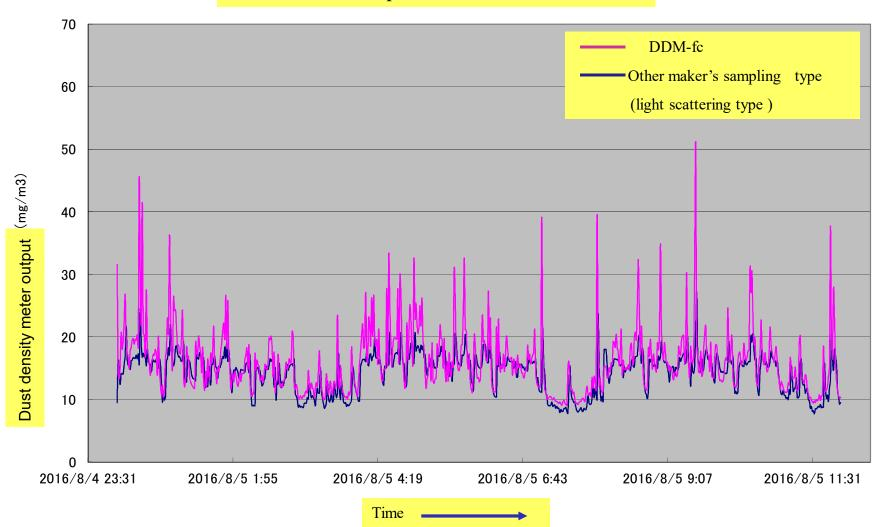


- Measuring zone is the area where the projected light and crossing with the light receiving.
- This is very high volume zone.
- This means, our DDM-fc is very high sensitivity instrument.

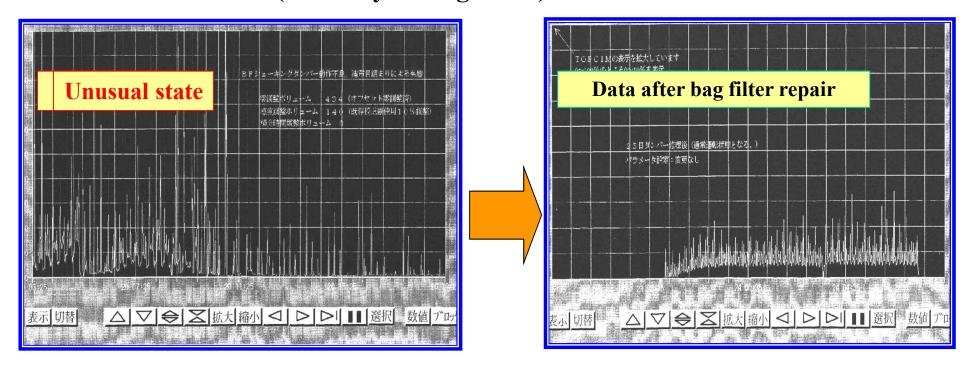
Light scattering method: comparison between sampling method and non-sampling our DDM-fc.

... The sampling type only measures the nozzle inlet for aspirating dust particles, so there is little change in output signals. Meanwhile, our company's non-sampling type has a wide measuring range, so the indication change can be seen largely.

Coal fired electric power station. Inlet of FGD.



Measurement data (tendency management)



The continuous dust monitor is an important tool to schedule preventive maintenance.

As a result of performing preventive maintenance on the dust collector systems (EP and FF)*, undesirable discharge of high loadings of dust to the atmosphere can be effectively prevented.

* EP: Electrostatic Precipitators FF: Fabric Filter same as Bag Filter

Recent News!

• JIS B7996 will be effective in 2018

[Performance evaluation test method of automated concentration monitoring instrument of dust in flue gas.]

Tanaka Electric Lab. offered to make a Japan Industries Standard (JIS) about dust density meter's evaluation method to METI in 2016.

(METI: Ministry of Economy, Trade and Industry in Japan)

- This is the first standard of dust density meter's performance for type approval test.
- The most important point is a correlation coefficient between isokinetic sampling method and automated dust monitor. This must be over 0.9 by actual method by using test duct at laboratory.

Test duct at Tanaka electric lab. in Karasuyama factory.










Duct: Straight length is 4,225mm, diameter is 300φ





Test for getting correlation coefficient between isokinetic sampling method and automated dust monitor.

Dust feeder

Our dust monitor DDM-2001(same as DDM-fC)

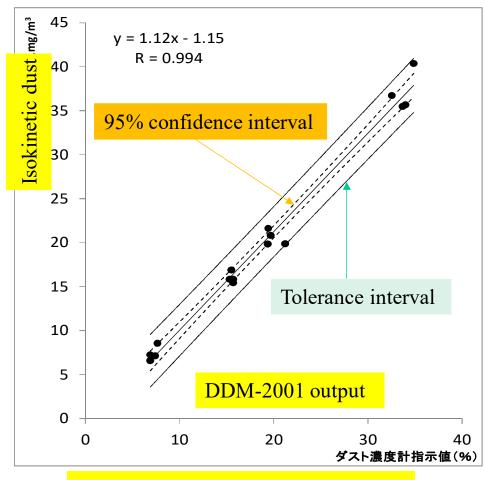
Isokinetic sampling method probe





Other maker's electrode type dust monitor

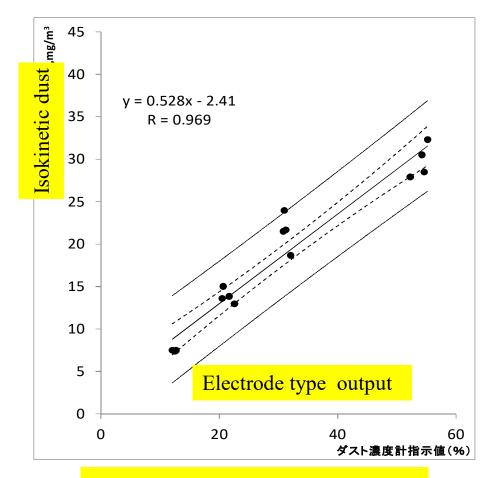
試験用粉体	ダスト濃度	ダスト濃度計	相関係数
	(JIS Z 8808)	(DDM-2001)	
	mg/m^3	指示値(%)	
	8.6	7.668	0.994
	7.2	7.432	
	7.3	6.899	
	6.6	6.889	
	16	15.698	
フライアッシュ 10種	15	15.689	
	16	15.330	
	17	15.512	
	20	21.222	
	21	19.668	
	22	19.424	
	20	19.361	
	40	34.858	
	36	33.992	
	36	33.691	
	37	32.551	



Linear Calibration Curve

Correlation Coefficient between isokinetic sampling and DDM-2001. Result is very high 0.994 and linear calibration curve is narrow.

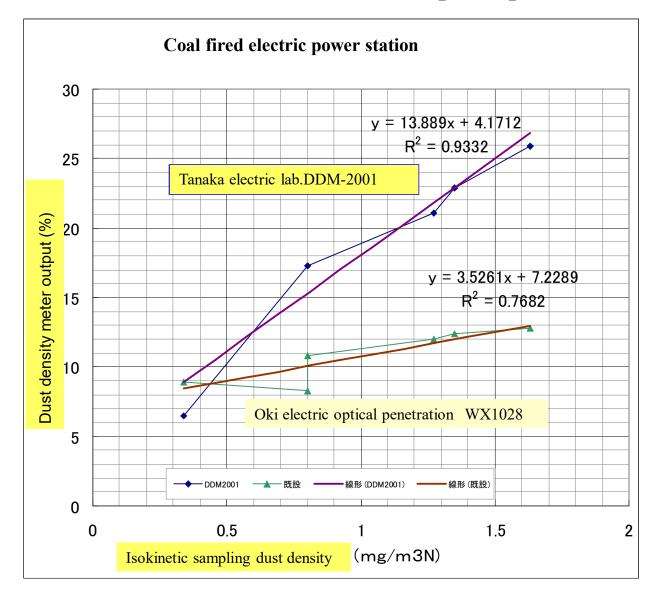
試験用粉体	ダスト濃度	ダスト濃度計	相関係数
	(JIS Z 8808)	(PFM-M01E)	
	mg/m ³	指示値(%)	
	7.5	12.665	8 4 7 1 5 6 0 1 9 5 9
	7.4	12.588	
	7.4	12.454	
	7.5	12.067	
	14	20.481	
フライアッシュ 10種	15	20.645	
	14	21.676	
	13	22.550	
	19	32.041	
	22	31.219	
	24	30.995	
	22	30.789	
	28	54.598	
	28	52.249	
	32	55.193	
	31	54.234	



Linear Calibration Curve

Correlation Coefficient between isokinetic sampling and electrode type. Result is 0.969 and linear calibration curve is wide.

Correlation coefficient between isokinetic sampling (JISZ8808) DDM-2001 VS. Optical penetration



I.e. JISZ8808 in
Japan or equivalent
method Malaysian
Stand, MS 1596 as
required by law in
only an ad-hoc
analysis conducted
several times per
year

Comparison data with optical penetration dust density meter (Heavy oil electric power station.)

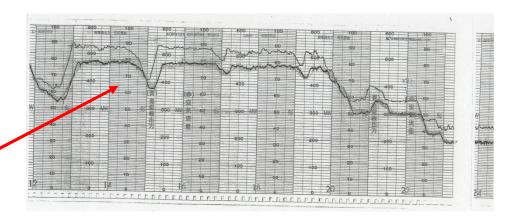
Generator output trend graph

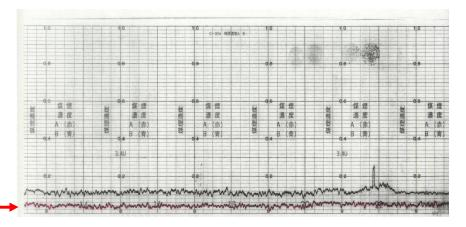
Dust density meter installed to the outlet duct of Desulfurization unit.

Dust density is under 1 mg / m³_N

Other company's optical penetration type dust density meter output. (Synchronization with the operating condition is indefinite). trend data below.

DDM-2001 output trend data (Synchronized with the operation condition.)







Note:model DDM-2001 is the same electronics circuit as DDM-fC

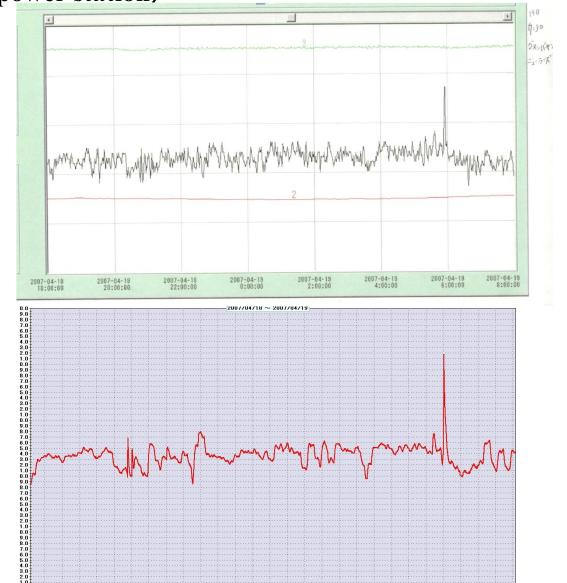
Comparison data with optical penetration dust density meter (Coal fired electric power station)

Duct size is 8m

Optical penetration type dust density meter output.

Measurement data near duct wall by DDM-2001. The same trend data as optical penetration type. The sensitivity is higher than the optical penetration type.

The same measurement was able to be done with the optical penetration type that measured the width of duct and light scattering type that measured near the wall of duct.



Note:model DDM-2001 is the same electronics circuit as DDM-fC

Depth and he had he had been and he had he h

Installation photos.

Installation at Cement plant 1





AQC(Air Quenching Cooler) EP outlet stack



The measurement is possible without being affected by the sun light.



Detector head installed at duct open end.

* Note: This photo is DDM-2001 model

Mill bag filter outlet duct. Ryukyu Cement in Okinawa.









* Note :This photo is DDM-2001 model

Detector head attached near end of duct.

Mill bag filter outlet duct. Ryukyu Cement in Okinawa.







* Note :This photo is DDM-2001 model

CFB boiler bag filter outlet duct at Taiheiyo Cement Saeki plant in Kyusyu





CFB: Circulating Fluidized Bed boiler



Kiln cooler EP outlet duct at Mitsubishi material Iwate factory.







Installation at Electric power station 1



Coal electric power EP outlet





Heavy oil electric power EP outlet



* Note :This photo is DDM-2001 model

Installation at electric power station 2







J-POWER Isogo Coal fired electric power plant near Tokyo





Cyubu electric and Okinawa electric oil fired power plant

Installation at Iron furnace





Kobe steel Kakogawa plant





Installation at Refinery

Detector attached to the concrete duct via stainless steel plate.









Customer list 1

Mitsubishi material Corp. Yokoze

Mitsubishi material Corp. Kyusyu

Cyugoku electric power Co. Ube

Onoda cement Co. Tsukumi

Ube kosan Co. Kanda, Kyusyu

Sumitomo metal industries Co. Kashima

Aso cement Co. Kanda, Kyusyu

Ryukyu cement Co. Okinawa

Chichibu onoda cement Co. Chichibu

Mitsubishi material Corp. Kurosaki

Myojyo cement Co. Itoigawa

Dai showa peper making mfg.Co. Fuji

Taiheiyo cement Co. Chichibu

Asahi glass Co. Sagami

Nippon steel chemical Co. Kimitsu

Nissshin steel Co. Kure

Sludge incinerator Jyounanjima Tokyo

Sumitomo osaka cement Co. Kochi

Iwaki daio paper Co. Iwaki

Sumitomo osaka cement Co. Tochigi

Sumitomo metal industries Co. Kokura

Hachinohe cement Co. Hachinohe

Okinawa electric power Co. Kin

Oji paper Co. Kasugai

Nippon Seiko Co. Nakase

Chichibu taiheiyo cement Co. Chichibu

Mitsubishi material Corp. Kyusyu

Kyoei steel Co. Yamaguchi

Asahi glass Co. Keihin

Mitsui mining/Mitsui mike manufacture Co. Omuta

Mitsubishi material Corp. Naojima

Industrial garbage incinerator Kagoshima Nikko metal Co. Saganoseki Hokkaido electric power Co. Naie plant Birla cement works chittorgarh Iwaki daio paper Co./ MHI Yokohama Tokuyama Corp. (soda) Tokuyama Cyubu electric power Co, Atsumi plant Bridgestone Corp. Hikone Kyusyu electric power Co. karita plant Tokuyama Corp.(cement) Nanyo Cyubu electric power Co, Chita plant Shinryo alumi recycle Co. Oyama JFE Bars & Shapes Corp. Sendai Taiheiyo cement Co. Saitama plant Taiheiyo cement Co. Tosa plant J-power Co. Matsuura power plant Taiheiyo cement Co. Saiki plant Kyoei steel Co. Nagoya Nippon steel & Sumitomo metal Co.,Ltd. Eco energy Japan Co. Chiba Ube kosan Co. Ube IPP electric plant JFE steel Co. Chiba, Fukuyama Cyubu electric power Co, Nishi nagoya plant Oji paper Co. Kasugai/MHI Yokohama Hokuriku electric power Co, Nanaooota plant Kobe steel Co. Kakogawa Nippon paper Co. Ishinomaki plant DC Co. Kawasaki cement plant Yoshino Gypsum Co. Saitama plant Kansai thermo chemical Co, Kakogaw Usha Martin Jamshedpur,India

295 units in Apr.2018

EGAT Mae Moh coal electric fire power plant Ulaanbaatar No.4 power station in Mongol



Thank you for the attention!

tanaka ELECTRIC LABORATORY